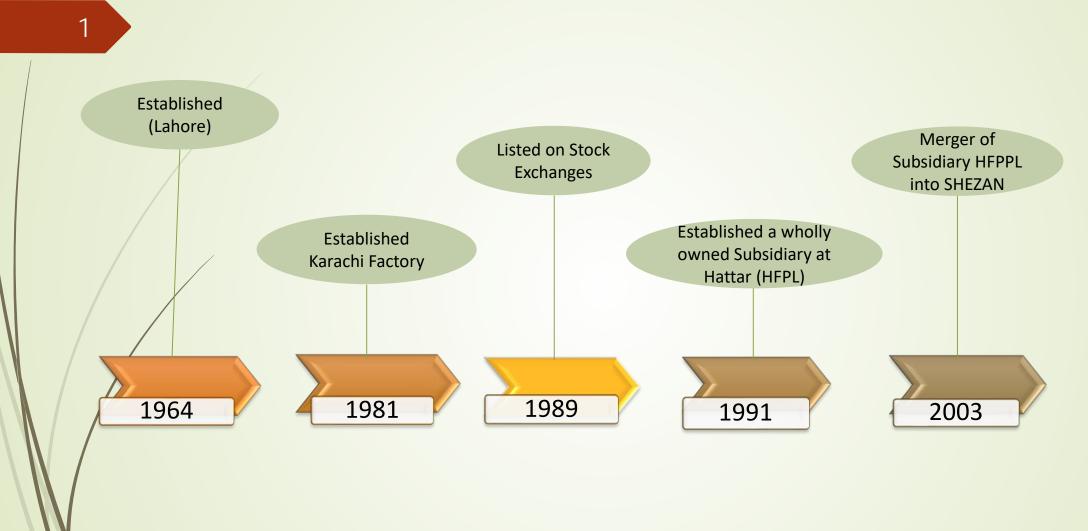


COMPANY INFORMATION



LAHORE

56-BUND ROAD

KARACHI

PLOT NO. L-9, BLOCK NO. 22, FEDERAL "B", INDUSTRIAL AREA

HATTAR

PLOT NO. 33-34, PHASE III, HATTAR INDUSTRIAL ESTATE, KPK

2











Manufacturing of Juices, Pickles, Jams, Ketchups, Cooked Food, Syrups & Squashes etc.

Based upon or derived from fruits and vegetables.

Returnable Bottle Juice
Non Returnable Bottle Juice





Tetra Pak Juices
125 ml, 200 ml, 250 ml, 1000 ml



Jams, Tomato Ketchup, Sauce and Vinegar, Squashes and Syrups

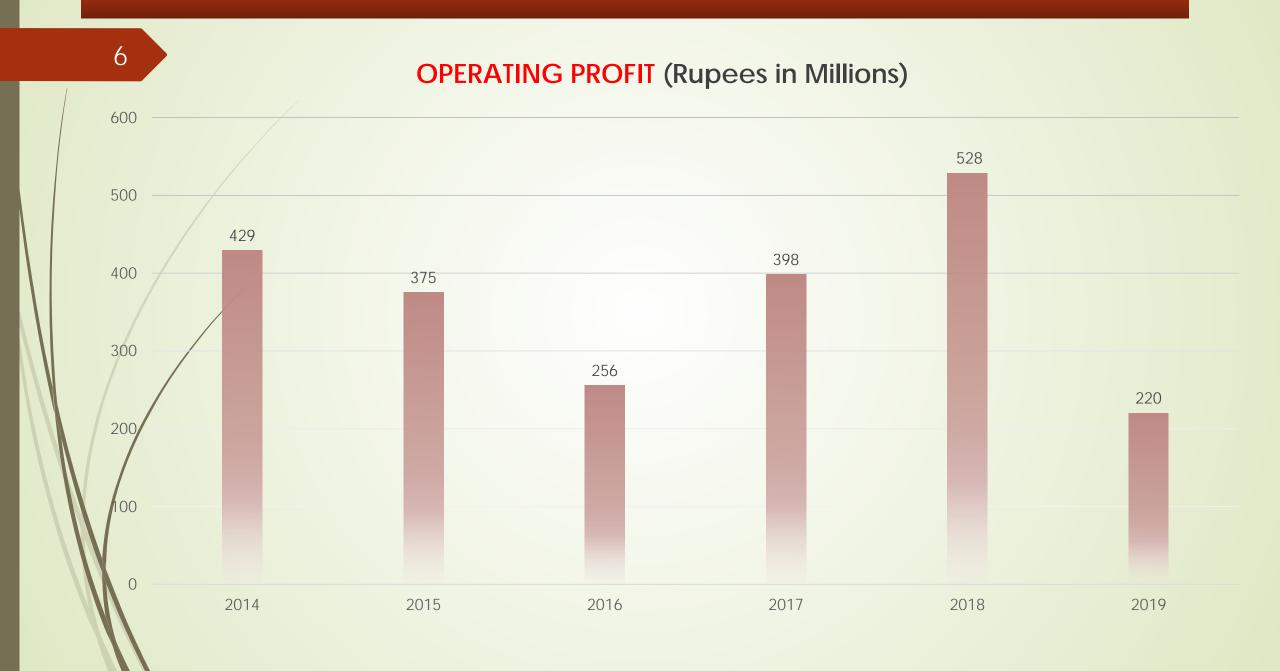
SIX YEARS REVIEW

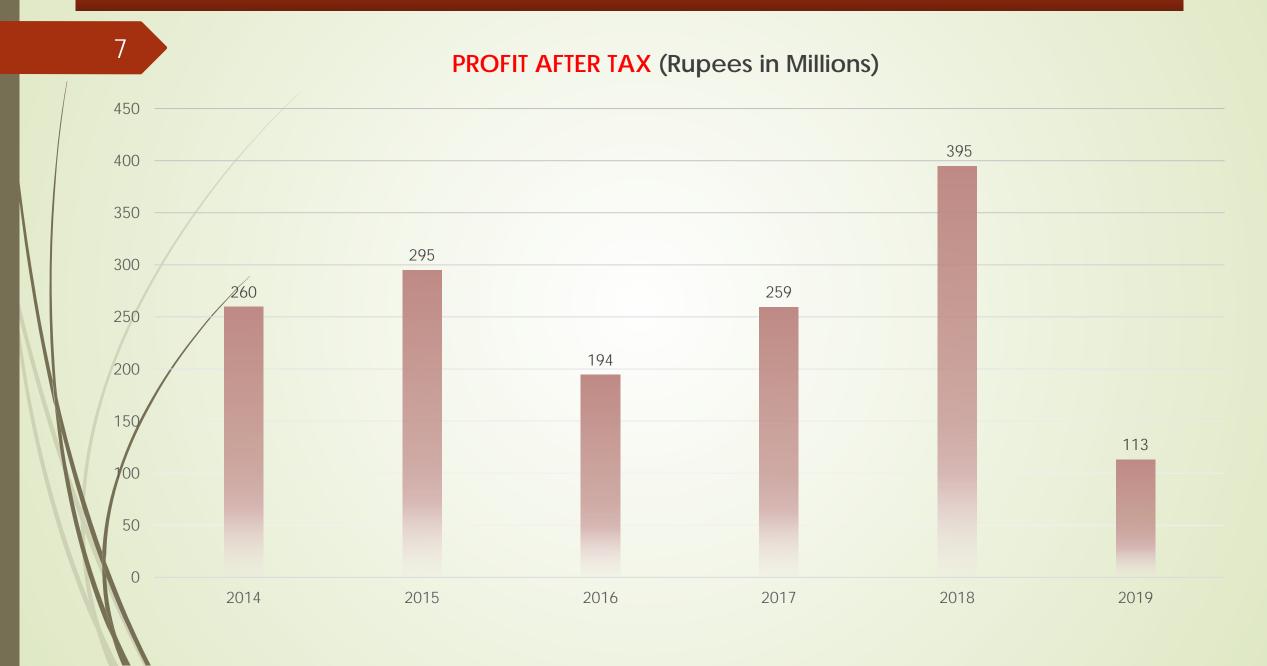
Λ	
_	٢

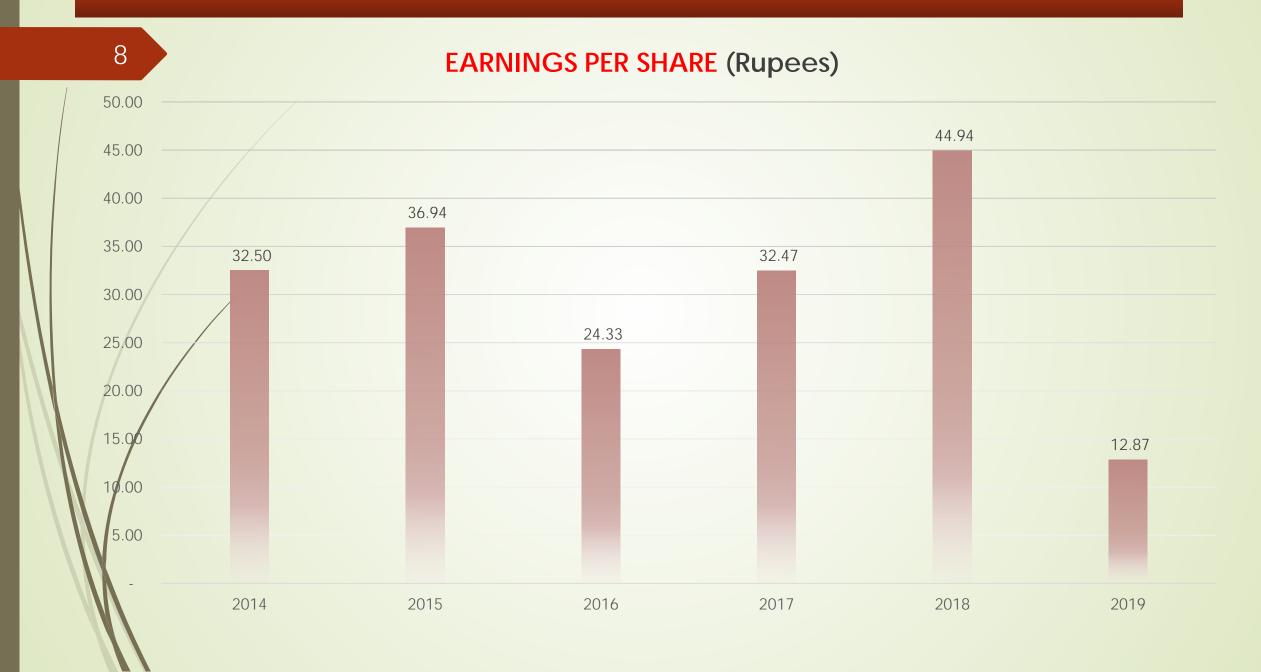
	Year 2014	Year 2015	Year 2016	Year 2017	Year 2018	Year 2019
	Rupees in thousand					
Incomes						
Revenue from contracts with customers - net	6,760,527	6,817,635	6,816,540	7,159,015	7,503,273	7,704,09
Other operating income	53,592	59,796	51,859	38,321	51,480	91,26
	6,814,119	6,877,431	6,868,399	7,197,336	7,554,753	7,795,36
Expenditures						
Cost of sales	4,735,740	4,877,580	4,931,776	5,083,750	5,405,841	6,172,75
Distribution cost and administrative expenses	1,487,088	1,463,397	1,494,151	1,508,915	1,387,042	1,282,21
Finance cost	28,571	60,967	52,178	36,419	39,188	68,19
Other operating expenses	162,188	161,177	186,818	206,309	233,450	120,26
	6,413,587	6,563,121	6,664,923	6,835,393	7,065,521	7,643,42
Profit before taxation	400,532	314,310	203,476	361,943	489,232	151,93
Taxation	141,000	19,332	9,190	102,625	94,439	38,86
Profit after Taxation	259,532	294,978	194,286	259,318	394,793	113,07
Paid-up capital	72,600	79,860	79,860	79,860	79,860	87,84
Reserves & unappropriated profits	1,431,970	1,647,774	1,754,742	1,942,089	2,229,827	2,145,92
Unrealized gain / (loss) on remeasurement of investments available for sale	686	528	(237)	756	(210)	(18
Share holders equity	1,505,256	1,728,162	1,834,365	2,022,705	2,309,477	2,233,58
	207.04	242.42	000 70	050.00	000.40	
Break up value per share in Rupees	207.34	216.40	229.70	253.28	289.19	254.2
Earnings per share in Rupees	32.50*	36.94	24.33	32.47	44.94*	12.8
Price Earning Ratio Dividend declared	27.69*	24.72	18.56	14.63	12.68*	
	10 . 00 10%	11.00	9.00	13.50	15.00 10%	5.5
Bonus per share	10%	6.70			10%	

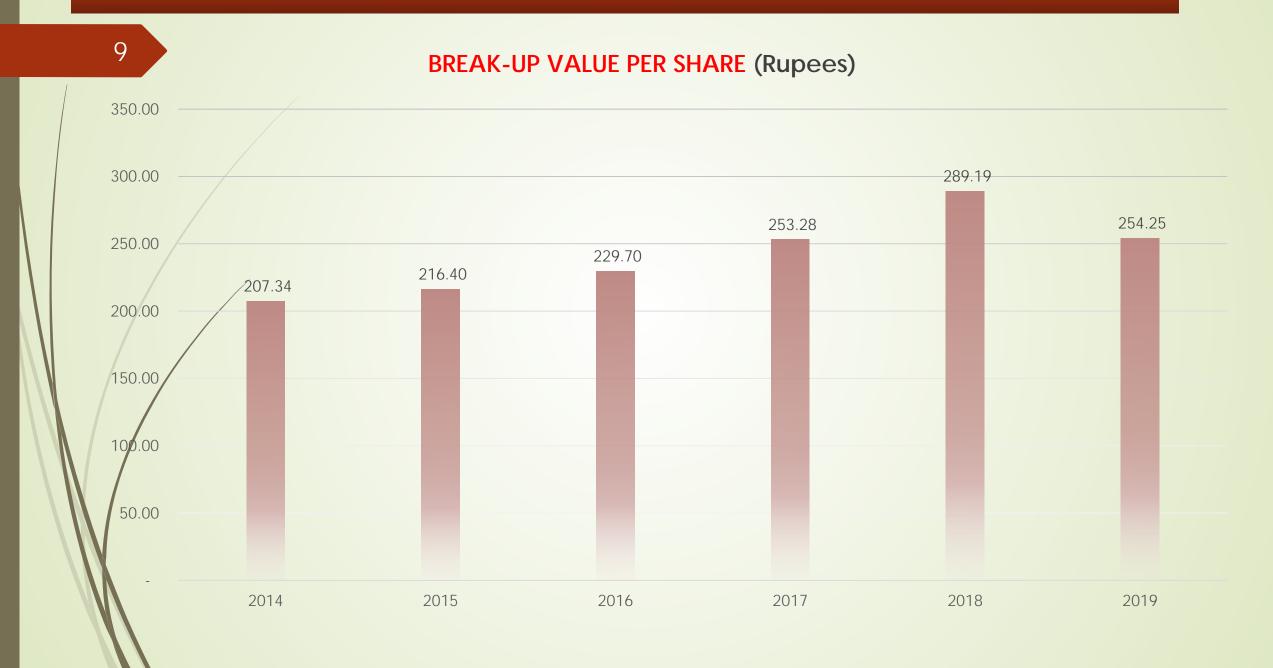
^{*} Figures have been restated.

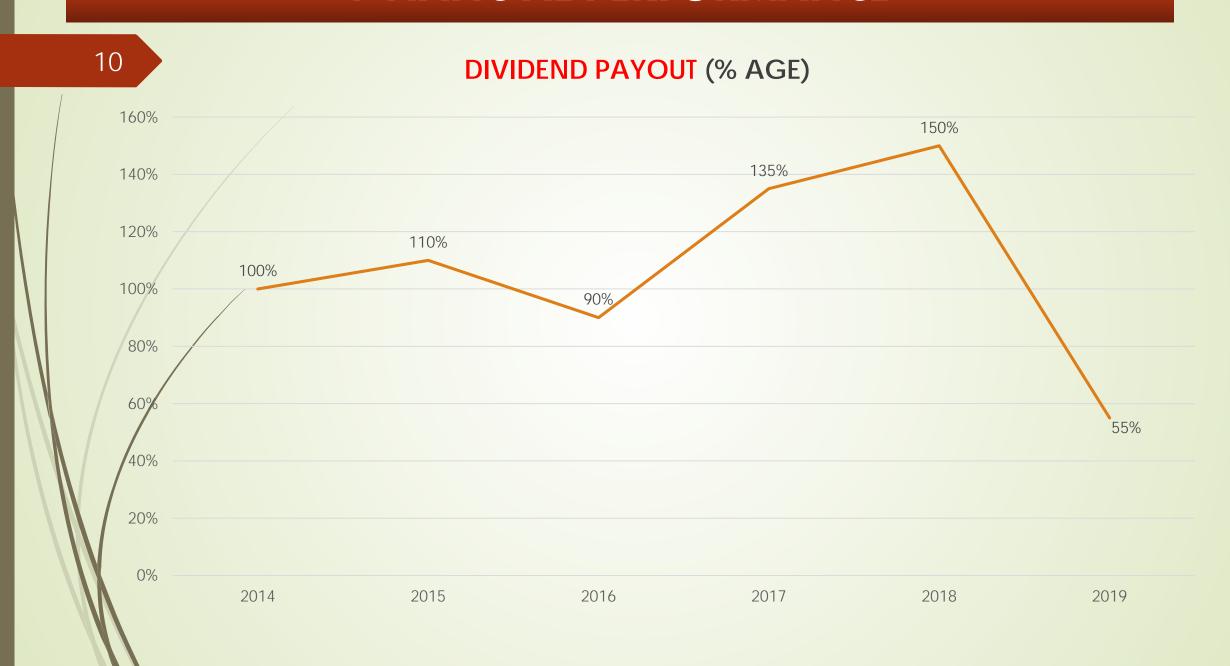












- Significant decline in the rupee value against the U.S dollar.
- Increase in oil, gas and electricity prices.
- Continued increase in interest rates on financial borrowings.
- Potential water charge of Rs. 1/- per liter on extraction of ground or use of surface water.

Persistent efforts are being undertaken to enhance the market share of current product lines.

Added a new 125 ml juice segment.



THANKYOU